Dublin Chapter Newsletter July 2016

Inside This Issue:

Tom Murphy combines wood and Resin. P 1-2.



- Wednesday demo P3.
- Annual Family Day in Blessington P4.
- Schedule of Trade Stands P5.

Upcoming Events:

- Next Dublin Chapter Meeting 6th August 2016.
- National Seminar 22/23 Oct Maynooth.

Wood and Resin - Tom Murphy adds some sparkle!

In June Tom Murphy (East Central Chapter) gave a great demo related to using resin with wood. He also covered aspects or airbrushing.

It is obvious from the outset that our demonstrator takes delight in working with resin as a major part of his woodturning. He uses Araldite epoxy resin in the proportion of two parts resin to one part hardener. Once set, it can be treated much like wood.

Making a resin pen blank

He mixes up a batch of the resin which he pours very slowly into a flexible mould. When the mixture is partly set, he inserts chopped up bits and pieces of various items such as cones, seeds, gumballs etc. He also uses inks for colour-effects. Tom emphasises the 'endless

possibilities' of such items, even watch parts! Crucial to the

success of the process is the elimination of bubbles. In this regard, one of Tom's most recent acquisitions is a pressure-pot (rather like a plastic lidded bucket with integral clamps around the lid).

Accuracy of measurement of amounts is crucial. The mixture needs to be stirred gently for quite a long time. Resin can also be layered to create dramatic effects. Caution: resin is extremely sticky; always wear light plastic gloves



Turning a resin pen blank

Tom now mounts two pre-made pen blanks on the lathe-mandril. He uses a carbide tipped tool for initial rounding, changing to a gouge for final profiling (Brilliant idea! He has an LED bike-light attached to the brow of his face mask!). As a finish he prefers superglue. Another caution: protect your lungs! Resin is a very volatile substance. Never try to work it while it is still curing. He would allow about twenty four hours for this.

A resin-and-metal bangle

Tom turns out the most stunning bangles and rings. In fact he won the beginners' competition at the 2015 National Seminar with just such a wonderful combination. He purchases two-part metal bangle-bases which, when pressed together provide on the outside, a channel of rectangular section which he then fills with a resin-mix of choice.

Airbrushing

Tom has brought along his compact air compressor, complete with airbrushing head, itself quite a sensitive piece of kit. Essentially, you

need to create a stencil on some frisket film (which comes in a roll, much like 'Contact'). Depending on the

Who was winning 10 years ago?

Pictures of Competition winners ten years ago this month. Recognise any of them? Answers towards the back.







Beginners

complexity of the desired image, cutting the shape of the desired form can involve some sophisticated hi-tech equipment, though a suitable scissors and a 'good' eye can achieve a lot. Tom decides to create the image of a blue butterfly on the side of a small bowl. The inks he uses are Daler Rowney acrylic. The film is applied to the bowl with the cut image in the desired position. Everything to do with today's demonstration involves a major degree of patience and meticulous accuracy. So, he is seated for the airbrushing process. He carries out many test sprays to achieve the optimum balance of colour and diffuseness of the spray before approaching the actual piece. The spray is extremely light, involving many short passes. He introduces a tiny amount of a different blue to create a darker tone, defining the edge of the image. He then very carefully removes the surrounding film using a craft knife. He now changes to a black ink, and with the apparent

ease which consummate skill always produces, he creates an absolutely stunning 3D effect as if the butterfly were away from the surface of the bowl!

Chairman: Joe McGloughlin 087 2610803

DWT.Chair@gmail.com

Secretary: Joe O'Neill 087 623 0162

DWT.Secretary@gmail.com

Treasurer: Vincent Whelan 087 760 4918 DWT.Treasurer@gmail.com

Vice-Chairman: Peter Mulvaney 087 1254264 / 01 280 2745

Membership: Martin Boyle 086 1733347

DWT.Membership@gmail.com

Competitions: W/shops: John Doran 087 639 3081

DWT.Competitions@gmail.com

Books & Video: Eamonn Boland

086 274 7600 DWT.Library@gmail.com

Exhibitions: Paul Murtagh 087 133 1292 01 456 5509

Audio/Visual: Open

DWT.Video@gmail.com

Newsletter: Mike Sims 087 989 8793

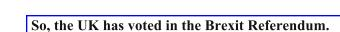
DWT.Newsletter@gmail.com

So there you have it. These few lines can only serve to provide a simple overview of what was a most entertaining, good humoured and informative demonstration. Many thanks Tom, we'll not forget your visit for many a day!

Pacelli O'Rourke

(Note: If you wish to acquire details of where Tom buys his supplies you can contact him online at tom@boards.ie)





If this spurs other EU countries into similar campaigns they might be known as follows: -

Portugo, Grexodus, Czechout, Swedone, Denpart, Italeave. You can probably think of others.

If they do not want out, then there is always Remania.



Wednesday Meeting in June - 2 for the Price of 1.

The Wednesday meeting in June produced a demo from Willie Reville with guest appearance from J. Doran, Willie showed us how to use banksia nut to make attractive bird boxes. John, resplendent in a distinctive T-Shirt, produced a pen from a well-used camán (hurly). The following pictures were provided by Hugh Flynn.


















Burgers in the Rain - The Annual Family Day in Blessington.

The annual Family Day, hosted in Blessington by the Doran family took place on 18th June. The weather was not too kind, but 21 people, young and older, turned out for an enjoyable afternoon of food, drink and demos. The "master of the skew" Peter Mulvaney, gave the benefit of his experience, and a few stories thrown in as well, in making various proportioned beads and coves followed by a very tall tea-light holder.

Later in the afternoon, and after a few barbequed items (care of Stephen Coffey) everyone reconvened to watch Rich Varney make one of his pocket watches from cocobolo. A few pictures of the day.



















Demonstrators 2016

Saturday

July - Kristian Doherty	December - Joe O'Neill
August - Francis Corr	
September - Pat Walsh	
October - Charlie Ryan	
November - tbc (AGM)	

Wednesday

July - Pat Walsh	December - Joe O'Neill
August - Sean McMurrow	
September - Tony Hartney	
October - Vincent Whelan	
November - J. Wigham	

Trade Stands at the Saturday Meetings for remainder of 2016.

Apr. The woodshed Sept The Carpentry Store

May. The Carpentry Store and The Hut. Oct. The Hut

Jun. The Carpentry Store

Nov. The Woodshed

Jul. The Hut

Dec. The Hut

Aug. The Woodshed Jan. The Woodshed

June Competition Entrants



Advanced - camouflage!



Artistic - A statue in France is created by Bruno Catalano.



Experienced - An unusual tunnel in California's Sequoia National Park.



Beginners - Trees in the Hoia Forest in Cluj County, Romania.

Note: There were no pictures of competition entries available for June.

JUL - Lamp OCT - Laminated/Seg'd

AUG - Out of 60x60x200 NOV - AGM

SEP - Clock DEC - Christmas Item



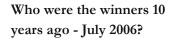
No Picture Available - Artistic







Who were the winners 10 years ago - June 2006?





Adv - Una Sheeran



Adv - Graham Hyland



Exp - Graham Brislane



Exp - Malcolm Hill



Beg - Michael O'Keeffe



Beg - Michael McNamara



					Com	Competition 2016.								
Advanced														Total
NAME		Dec	Jan	Feb	Mar	Apr	May	Jun	Jul	Aug	Sep	Oct	Nov	Points
Bob Finley		0	15	15	11	13	11	9	Jui	Aug	эср	Occ	1404	74
Cecil Barron		0	13	5	13	9	6	13						59
Seamus O'Reilly		0	11											11
Paddy Finn		0	9		5	7								21
Henry East			7											7
Frank McCarthy			6											6
Paul Murtagh			5	5	6	6	7	6						35
Sean Ryan			5	5	5									15
Joe O Neill				13				1990						13
Pat Walsh [big]				11			9	15						35
Jonathan Wigham				9	9									18
David Sweeney				7	15	15	13	7						57
Willie Edwards				6	7			44						13
Pat Walsh [ennisk] Pacallie O Rourke				5	5	7		11 5						16 22
Tony Lally				5	3	,		5						10
Adrian Finley					5									5
John Earls					5									5
Seamus Carter					-	11								11
Michael Fay						15								15
														-10
Experience	ed													Total
NAME	dec	jan	feb	mar	apr	may	june	july	aug	sept	oct	nov	Points	Points
Martin Boyle	15	15	15	13	15	15	15	,,		3-4		1.00	103	
Willie Edwards	13												13	
Kevin McCormack	11	7	13	15									46	
Frank Maguire	120	13	6	6	9	11	9						54	
John Earls		11											11	
George Madden		9	9	9	13	9	11						60	
Pat Costigan			11	11									22	
John Ownes			7										7	
Irine Christie				7									7	
Kevin Milton					11	13	13						37	
Michael Jordan							7						7	
Beginners														Total
	4	1	fab					to be					Daints	
NAME Buth Walless	dec	jan	feb	mar	apr	may	june	july	aug	sept	oct	nov	Points	Points
Ruth Wallace	15	15	13	15	15	15	15							15 88
Jack Wright Michael Colclough		13	15	13	1.5	13	13							15
Ronnie Butler		13	15	13										28
Jim Cashin			15 11	13										11
Dicey Reilly			9	11		13	13							46
Vincent Whelan				9		13	11							20
Robbie Dowdall				7			0.000							7
<u>Artistic</u>														Total
NAME	dec	jan	feb	mar	apr	may	june	july	aug	sept	oct	nov	Points	Points
Michael Fay	15	15	13	15	15								73	
Cecil Barron	13	13	15	6	9	6	15						75	
Martin Boyle	11	7	11	11	11	11	7						73	
Seamus O'Reilly	9	6				5							20 7	
Tom Leonard Kevin McCormack	6												6	
Paul Murtagh	5	9	9	13	13	9							58	
George Madden	_	11	7			5							23	
Bob Finley		5				7							17	
Sean Ryan				1	9								9	
Tony Lally					7								7	
Ronnie Butler				5									5	
John Ownes				5									5	
Dicey Reilly				5			9						14	
Michael Colclough				5									5	
Pat Walsh						15	11						26	
Kevin Milton						13							26	
Dicey Reilly						5							5	